Apollo

MS7212-A2

PRESSURE SENSOR DIE (0-12 BAR) FOR HARSH ENVIRONMENT



- 0 to 1200 kPa range (12 bar or 174 PSI)
- Absolute pressure sensors,
- Hermetic sensor, temperature up to 150 ℃
- Pads on one side
- RoHS-compatible & Pb-free¹

DESCRIPTION

The MS7212-A2 is an absolute silicon micro-machined pressure sensor for harsh environment, with the pads on one side. A vacuum reference cavity is sealed on top of the sensitive silicon membrane by the anodic bonding of a glass cap. The pressure, applied on the backside, is converted in electrical signal by piezo-resistors implanted in the silicon membrane. To improve the sensor stability, a drilled glass is bonded on the backside. As the pressure port consists of glass and silicon, both stable in most of the chemicals, the MS7212-A2 is suitable for media-resistive applications.

FEATURES

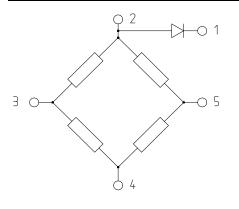
- Media resistive pressure sensor die
- Output Span 150mV @ 5 V
- Temperature Range -40°...+150°C
- Linearity 0.05% (typical)
- Die Size 1.73 x 1.18 mm²
- Low Cost, High reliability

APPLICATION

- Harsh environments
- Absolute pressure sensor systems
- Braking systems

- Tire pressure
- Engine controls
- Oil pressure

ELECTRICAL CONNECTIONS



Pin	Symbol	Description		
1	EPI / I diode (-)	Epi contact / Cathode of diode (n)		
2	Vs+ / I diode (+)	Supply voltage / Anode of diode (p)		
3	Out+	Positive output*		
4	GND	Ground		
5	Out-	Negative output*		

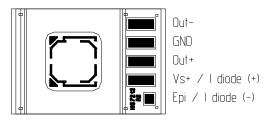
*Positive output for pressure applied backside

深 圳 市 新 世 联 科 技 有 限 公 司

邮编: 518031 传真: 0755-83680866 邮箱: sales@apollounion.com



BOND PAD CONFIGURATION



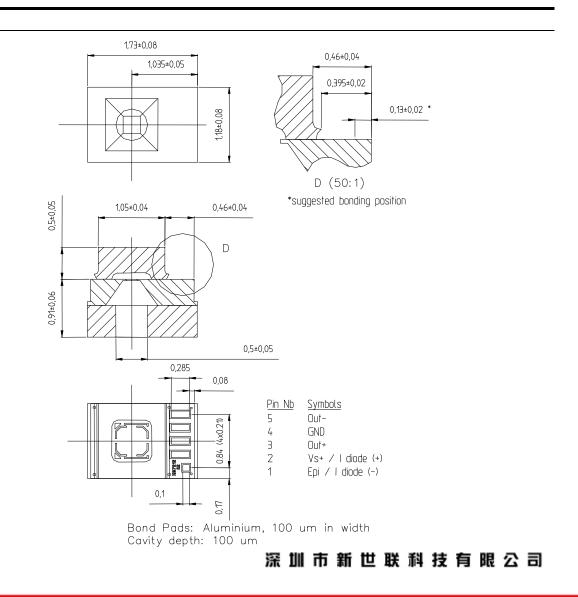
Important remarks:

The epitaxial layer is not connected to the Vs+ pin on the die, this is to allow temperature measurement with the diode. The epi contact and the cathode of the diode have the same electrical potential. To avoid bias effects, diode and bridge cannot be used simultaneously.

As the sensing elements are diffused resistances, the voltage applied on the ground pads (GND) and on the supply voltage (Vs+) have to be lower or equal than the voltage applied on the epi contact (EPI). For better stability it is good to define the potential of the EPI.

Gold ball bonding or aluminum wedge bonding can be used to wire-bond the sensor. The quality of the wire-bonding is equipment and process dependant. For this reason, it is strongly recommended that a thorough wire-bonding qualification is made by the end user if the sensor is going to be operated over an extended temperature range.

LAYOUT



地址: 深圳市深南中路2066号华能大厦712室 电话: 0755-83680810 83680820 83680830 83680860 网址: www.apollounion.com 邮编: 518031 传真: 0755-83680866 邮箱: sales@apollounion.com

Apollo

FULL SCALE PRESSURE

kPa	bar	mbar	PSI	atm	mm Hg	m H₂O	Inches H ₂ O
1200	12	12000	174	11.8	9001	122	4818

ABSOLUTE MAXIMUM RATINGS

Parameter	Symbol	Conditions	Min	Max	Unit
Supply voltage, bridge	Vs+	Ta = 25 °C		20	V
Supply current diode	I diode (+)			100	μA
Storage temperature	Ts		-40	+150	°C
Pressure overload				60	Bar

ELECTRICAL CHARACTERISTICS

(Reference conditions: Supply Voltage VS+ = 5 Vdc; Ambient Temperature Ta = 2					
Parameter	Min	Тур	Мах	Unit	Notes
Operating Pressure Range	0		12	Bar	
Operating Temperature Range	-40		150	°C	
Bridge Resistance	3.0	3.4	3.8	kΩ	
Full-scale span (FS)	120	150	180	mV	
Zero Pressure Offset	-40	0	40	mV	
Linearity		± 0.05	± 0.15	% FS	1
Diode forward voltage (V _F)		0.550		V	2
Temperature Coefficient of Resistance Span Offset Diode	+ 2400 - 1500 - 80	+ 2800 - 1900 -2.2	+ 3300 - 2300 + 80	ppm/℃ ppm/℃ μV/℃ mV/℃	3
Pressure Hysteresis		± 0.05	± 0.15	% FS	4
Repeatability		± 0.05	± 0.15	% FS	5
Temperature Hysteresis			0.3	% FS	6

NOTES

- 1) Deviation at one half full-scale pressure from the least squares best line fit over pressure range (0 to 12 bar).
- 2) The forward voltage of the diode is measured when driving it with a typical value of 40 µA.
- 3) Slope of the endpoint straight line from 25° to 60° .
- 4) Output deviation at any pressure within the specified range, when this pressure is cycled to and from the minimum or maximum rated pressure, at 25 ℃.
- 5) Same as 3) after 10 pressure cycles.
- 6) Maximum difference in offset after one thermal cycle from -40 $^{\circ}$ C to +150 $^{\circ}$ C.

TEMPERATURE COMPENSATION

The diode between the piezo diffusion and the epi contact can be used for temperature measurement. The forward voltage of the diode is measured on I diode (-) when a typical current of 40 μ A fed in I diode (+). Temperature measurement cannot be done at the same time as pressure sensing due to bias effects.

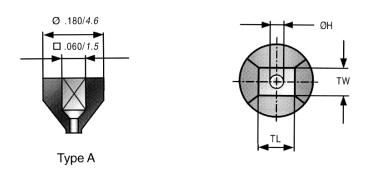
深圳市新世联科技有限公司



PICKING TOOLS

The MS7212-A2 sensors have a topside glass cap $(1.05 \times 1.18 \text{ mm}^2)$ and a backside glass $(1.73 \times 1.18 \text{ mm}^2)$. The pick and place tool has to be of a soft material as rubber (Hardness 78-97 Shore A). Its external size must fit the glass cap. Successful tests were done with some tools of SPT (see SPT drawing and references bellow).

SPT references	RTR-A2-045x045
External dimension	TL & TW: 0.045 inch /1.14 mm
Internal dimensions	ØH: 0.025 inch / 0.63 mm



WIRE BONDING

The bondable area is 100 x 100 μ m² for the EPI pad and 100 x 285 μ m² for the other pads. The location of the bonding pads is close to the top Pyrex glass edge reducing the possible size and angle of the bonding capillary. Refer to the detail view *D* on the layout for more precision.

ORDERING INFORMATION

Product Code	type	Product	ArtNr.
MS7212-A2	Absolute	12 bar pressure sensor die for harsh environment sawn on b/f	721225023

The MS7212-A2 dice are supplied sawn on blue foil, mounted on plastic rings

深 圳 市 新 世 联 科 技 有 限 公 司