Apollo

MS7904

PRESSURE SENSOR DIE (0-4 BAR)



- 0 to 400 kPa range (4 bar or 58 PSI)
- Absolute/differential pressure sensors
- High linearity, small size
- High overpressure capability (15 bar)
- RoHS-compatible & Pb-free¹

DESCRIPTION

The sensor element of the MS7904 consists of a silicon micro-machined membrane. Implanted resistors make use of the piezo-resistive effect to sense the membrane deflection and transform it in an electrical signal. This sensor, which has outstanding linearity and span values, is available in various configurations. The absolute pressure sensor employs a sealed vacuum reference cavity underneath the membrane. The Pyrex glass wafer used for this sealing has a thickness of 0.2 mm (MS7904-A_0.2) or 0.5 mm (MS7904-A_0.5). Two gauge versions are available: one with a drilled Pyrex glass (MS7904-D) and the other without Pyrex glass (MS7904-S).

FEATURES

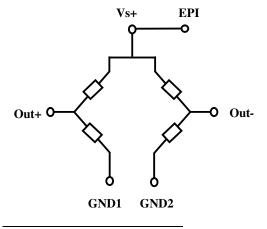
- Uncompensated pressure sensor die
- Output span 150mV @ 5V
- Temperature range -40°…+125℃
- Linearity 0.05% (typical)
- Very small die size 1.72 x 1.58 mm (MS7904-A)
- Low cost, high reliability

APPLICATION

- Absolute pressure sensor systems
- Differential/gauge pressure sensor systems
- Engine controls
- Dive computers

ELECTRICAL CONNECTIONS


Positive output for pressure applied topside



- Vs+: Supply voltage of Wheatstone bridge
- Epi: Connection of epitaxial layer (membrane)
- Out-: Negative output
- Out+: Positive output
- GND1 : Ground
- GND2 : Ground

深 圳 市 新 世 联 科 技 有 限 公 司

BOND PAD CONFIGURATION



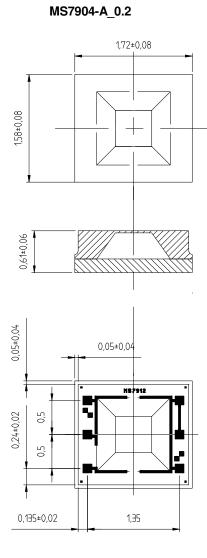
Important remarks:

As the sensing elements are diffused resistances, the voltage applied on the ground pads (GND1 and GND2) has to be lower than the voltage applied on supply voltage pad (Vs+).

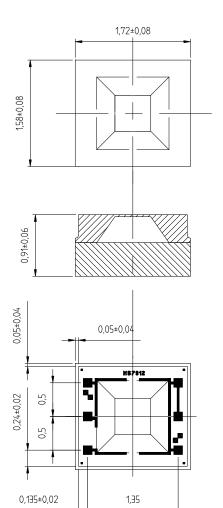
The epitaxial layer is connected to the Vs+ pin under the pad.

Gold ball bonding or aluminium wedge bonding can be used to wire-bond the sensor. The quality of the wire-bonding is equipment and process dependant. For this reason, it is strongly recommended that a thorough wire-bonding qualification is made by the end user if the sensor is going to be operated over an extended temperature range.

LAYOUT (Absolute sensors)







Pad opening in passivation is 100 µm 深圳市新世联科技有限公司

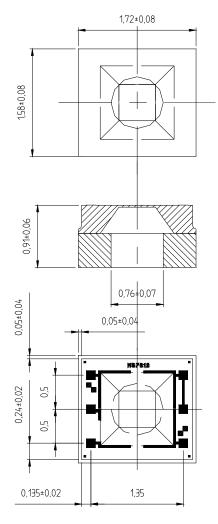
地址: 深圳市深南中路2066号华能大厦712室 电话: 0755-83680810 83680820 83680830 83680860 网址: www.apollounion.com

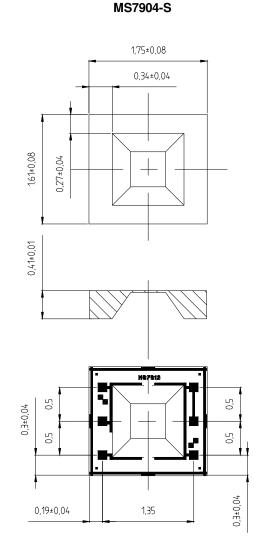
邮编: 518031 传真: 0755-83680866 邮箱: sales@apollounion.com

Apollo

LAYOUT (Gauge sensors)

MS7904-D





Pad opening in passivation is 100 µm

FULL SCALE PRESSURE

kPa	bar	mbar	PSI	atm	mm Hg	m H₂O	Inches H ₂ O
400	4	4000	58	3.948	3000	40	1607

ABSOLUTE MAXIMUM RATINGS

Parameter	Symbol	Conditions	Min	Max	Unit
Supply voltage	VS+	Ta = 25 °C		20	V
Storage temperature	Ts		-40	+150	°C
Pressure overload				15	Bar

深 圳 市 新 世 联 科 技 有 眼 公 司

地址: 深圳市深南中路2066号华能大厦712室 电话: 0755-83680810 83680820 83680830 83680860 网址: www.apollounion.com 邮编: 518031 传真: 0755-83680866 邮箱: sales@apollounion.com

ELECTRICAL CHARACTERISTICS

(Reference conditions: Supply Voltage VS+ = 5 Vdc; Ambient Temperature Ta = 2					re Ta = 25℃)
Parameter	Min	Тур	Max	Unit	Notes
Operating Pressure Range	0		4	Bar	
Operating Temperature Range	-40		125	°C	
Bridge Resistance	3.0	3.4	3.8	KΩ	
Full-scale span (FS)	120	150	180	mV	
Zero Pressure Offset	-40	0	40	mV	
Linearity		± 0.05	± 0.15	% FS	1
Temperature Coefficient of Resistance Span Offset	+ 2400 - 1500 - 80	+ 2800 - 1900	+ 3300 - 2300 + 80	ppm/℃ ppm/℃ μV/℃	2
Pressure Hysteresis		± 0.05	± 0.15	% FS	4
Repeatability		± 0.1	± 0.2	% FS	5
Temperature Hysteresis			0.3	% FS	6

NOTES

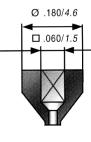
- 1) Deviation at one half full-scale pressure from the least squares best line fit over pressure range (0 to 12 bar).
- 2) Slope of the endpoint straight line from 25 °C to 60 °C.
- 3) Output deviation at any pressure within the specified range, when this pressure is cycled to and from the minimum or maximum rated pressure, at 25 ℃.
- 4) Same as 3) after 10 pressure cycles.
- 5) Maximum difference in offset after one thermal cycle from -40 °C to +125 °C.

PICKING TOOLS

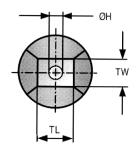
The MS7904 sensors have a sensitive membrane size of 0.5×0.5 mm and outer dimensions of 1.72×1.58 mm (MS7904-A_0.2, MS7904-A_0.5 and MS7904-D) and 1.75×1.61 mm (MS7904-S). The pick and place tool has to be of a soft material such as rubber (Hardness 78-97 Shore A). Its external size must fit the sensor and the vacuum cavity must be as large as the membrane itself. Successful tests have been made with specific SPT tools, see SPT drawing and references below.

Ensure that the ejection pins do not touch the membrane for gauge versions.

SPT references	RTR-A1-060x060
External dimension	TL & TW: 0.06 inch /1.52 mm
Internal dimensions	ØH: 0.035 inch / 0.89 mm







深 圳 市 新 世 联 科 技 有 限 公 司

Apollo

ORDERING INFORMATION

Product Code	Туре	Product	ArtNr.
MS7904-A_0.2	Absolute	4 bar Pressure Sensors 0.2 mm Pyrex sawn on b/f	790425022
MS7904-A_0.5	Absolute	4 bar Pressure Sensors 0.5 mm Pyrex sawn on b/f	790425021
MS7904-D	Differential	4 bar Pressure Sensors sawn on b/f	790425121
MS7904-S	Differential	4 bar Pressure Sensors no Pyrex sawn on b/f	790425221

The MS7904 dice are supplied sawn on blue foil, mounted on plastic rings.

深圳市新世联科技有限公司

地址: 深圳市深南中路2066号华能大厦712室 电话: 0755-83680810 83680820 83680830 83680860 网址: www.apollounion.com

邮编: 518031 传真: 0755-83680866 邮箱: sales@apollounion.com