TGS 8100 - for the detection of Air Contaminants

Features:

- * Surface mount package
- * Low power consumption
- * High sensitivity to cigarette smoke, cooking odors, and gaseous air contaminants
- * Long life
- * Low cost

Applications:

- * Indoor air quality monitors
- * Air cleaners
- * Ventialtion control
- * Kitchen range hood control

The sensing element is comprised of a sensing chip and an integrated heater formed on a silicon substrate using MEMS technology, and a metal-oxide semiconductor layer formed on the sensing chip. The device is housed in a surface-mount ceramic package. Due to miniaturization of the sensing chip, TGS 8100 requires a heater power consumption of only 15mW, and is suitable for low-power equipment and battery-operated instruments. In the presence of detectable gas, sensor conductivity increases depending on gas concentration in the air. A simple electrical circuit can convert the change in conductivity to an output signal which corresponds to the gas concentration.

The TGS 8100 has high sensitivity to low concentrations of gaseous air contaminants such as cigarette smoke and cooking odors. By utilizing the change ratio of sensor resistance from the resistance in clean air as relative response, human perception of air contaminants can be simulated and practical air quality control can be achieved.



The figure below represents typical sensitivity characteristics, all data having been gathered at standard test conditions (see reverse side of this sheet). The Y-axis is indicated as sensor resistance ratio (Rs/Ro) which is defined as follows:

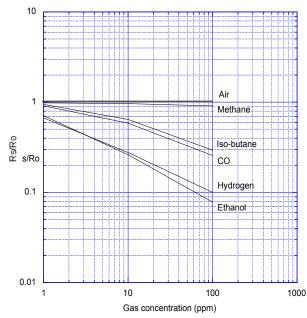
Rs = Sensor resistance in displayed gases at various concentrations

Ro = Sensor resistance in fresh air

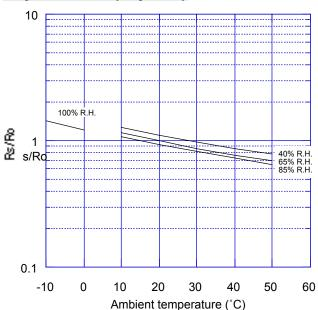
The figure below represents typical temperature and humidity dependency characteristics. Again, the Y-axis is indicated as sensor resistance ratio (Rs/Ro), defined as follows:

Rs = Sensor resistance in fresh air at various temperatures/humidities Ro = Sensor resistance in fresh air at 20°C and 65% R.H.

Sensitivity Characteristics:



Temperature/Humidity Dependency:



Apollosense Ltd

Shenzhen:

Adress: Room 712, Huaneng Building, Shennan Zhong Road, Shenzhen 518031 China

Fax: (86-755) 83680866

Tel: (86-755) 83680810 83680820 83680830 83680860

Hong Kong:

Adress: Unit 1502, Hollywood Plaza, 610 Nathan Road, Mong Kok, Kln., H.K.

Fax: (852) 2737 0938 Email: sales@apollounion.com

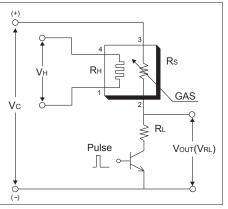
Tel: (852) 2737 0903

Apollo

Basic Measuring Circuit:

The sensor requires two voltage inputs: heater voltage (V_H) and circuit voltage (V_C). The heater voltage (V_H) is applied to the integrated heater in order to maintain the sensing element at a specific temperature which is optimal for sensing. Circuit voltage (V_C) is applied to allow measurement of voltage (V_{OUT}) across a load resistor (R_L) which is connected in series with the sensor.

The value of the load resistor (R_L) should be chosen to optimize the alarm threshold value.



Specifications:

Model number			TGS8100	
Sensing principle			MOS type	
Standard package			Ceramic	
Target gases			Air contaminants (hydrogen, ethanol, etc.)	
Typical detection range			1 ~ 30ppm H ₂	
Standard circuit conditions	Heater voltage	Vн	1.8V DC±2%	
	Circuit voltage	Vc	max 3.0V DC for 2msec 0v ≥ 998msec	
	Load resistance	RL	variable (10kΩ min.)	
Electrical characteristics under standard test conditions	Heater resistance	Rн	approx. 110Ω at room temp.	
	Heater current	Ін	8mA (typical)	
	Heater power consumption	Рн	15mW (typical)	
	Sensor resistance	Rs	10kΩ ~ 300kΩ in air	
	Sensitivity (change ratio of Rs)		~0.6	Rs (10ppm H2) Rs air
Standard test conditions	Test gas conditions		normal air at 20±2°C, 65±5%RH	
	Circuit conditions		same as std circuit conditions	
	Conditioning period before test		1 hour or longer	

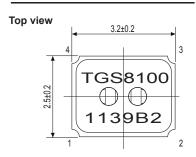
Sensor resistance (Rs) is calculated with a measured value of Vout(VRL) by using the following formula:

$$Rs = (\frac{V_C}{V_{RL}} - 1) \times R_L$$


NOTE: TGS8100 is an ESD-sensitive device. Figaro recommends using ESD protection equipment for handling the sensor.

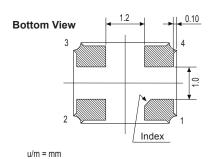
All sensor characteristics shown in this brochure represent typical characteristics. Actual characteristics vary from sensor to sensor. The only characteristics warranted are those in the Specification table above.

Structure and Dimensions:



Side view





Pin connections:

- 1: Heater
- 2: Sensor electrode (-)
- 3: Sensor electrode (+)
- 4: Heater

Apollosense Ltd

Tel: (86-755) 83680810 83680820 83680830 83680860 Fax: (86-755) 83680866 Hong Kong:

Adress: Unit 1502, Hollywood Plaza, 610 Nathan Road, Mong Kok, Kln., H.K.

Tel:(852) 2737 0903 Fax:(852) 2737 0938 Email:sales@apollounion.com